

Granville Exempted Village SD

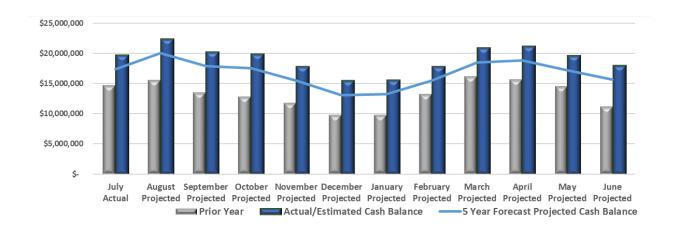
# Monthly Financial Report

Fiscal Year 2023 - July

Brittany Treolo, CFO

#### FISCAL YEAR 2023 REVENUE AND EXPENDITURE ANALYSIS THROUGH JULY

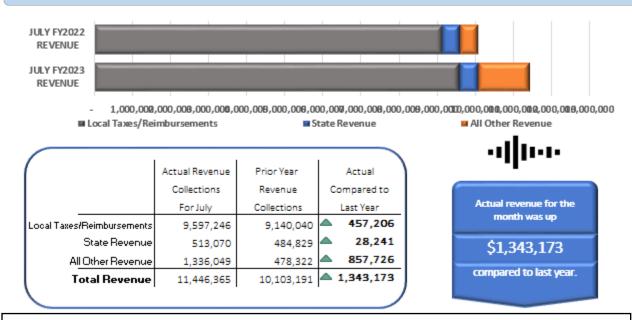
#### **VARIANCE AND CASH BALANCE COMPARISON**



July 2022 cash balance is \$4,986,701 more than July 2021, primarily due to the carryover cash balance from the prior year.

#### FISCAL YEAR 2023 MONTHLY REVENUE ANALYSIS - JULY

#### JULY REVENUE COLLECTIONS COMPARED TO PRIOR YEAR



Local taxes are up due to an increase in income tax payments and timing of property tax advances. All other revenue is up due to the increase in return of advance payments related to ESSER funds.

#### ACTUAL REVENUE RECEIVED THROUGH JULY COMPARED TO THE PRIOR YEAR



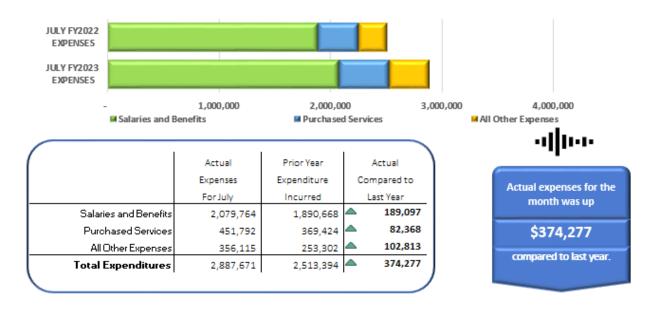
	Actual Revenue	Prior Year Revenue	Current Year
	Collections	Collections	Compared to
	For July	For July	Last Year
Local Taxes/Reimbursements	9,597,246	9,140,040	<b>457,206</b>
State Revenue	513,070	484,829	<b>28,241</b>
All Other Revenue	1,336,049	478,322	<b>857,726</b>
Total Revenue	11,446,365	10,103,191	<b>1,343,173</b>
	1		'

COMPARED TO THE SAME PERIOD, TOTAL REVENUES ARE \$1,343,173
HIGHER THAN THE PREVIOUS YEAR

Local taxes are up due to an increase in income tax payments and timing of property tax advances. All other revenue is up due to the increase in return of advance payments related to ESSER funds.

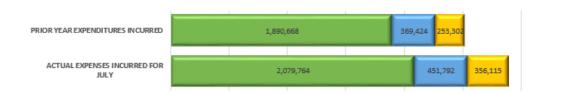
#### FISCAL YEAR 2023 MONTHLY EXPENDITURE ANALYSIS - JULY

#### JULY EXPENDITURES COMPARED TO PRIOR YEAR



Salary and benefits are up over prior year due to steps/base increases. Purchased services are up due to a timing variance in prior year. All other expenses includes an increase due to the HVAC project at the high school.

#### **ACTUAL EXPENSES INCURRED THROUGH JULY COMPARED TO THE PRIOR YEAR**



	Actual	Prior Year	Actual
	Expenses	Expenditures	Compared to
	For July	Incurred	Last Year
Salaries and Benefits	2,079,764	1,890,668	<b>189,097</b>
Purchased Services	451,792	369,424	<b>82,368</b>
All Other Expenses	356,115	253,302	<b>102,813</b>
Total Expenditures	2,887,671	2,513,394	<b>374,277</b>
- '			'

\$374,277
higher than the previous year

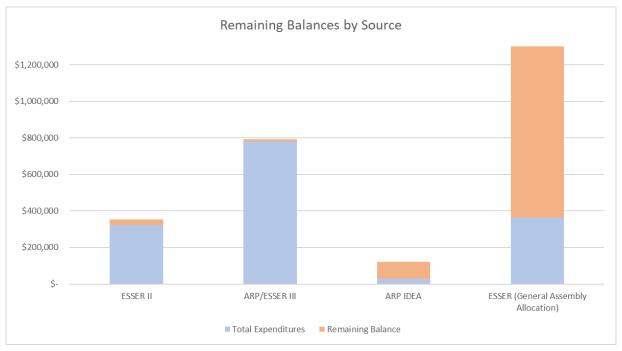
Salary and benefits are up over prior year due to steps/base increases. Purchased services are up due to a timing variance in prior year. All other expenses includes an increase due to the HVAC project at the high school.

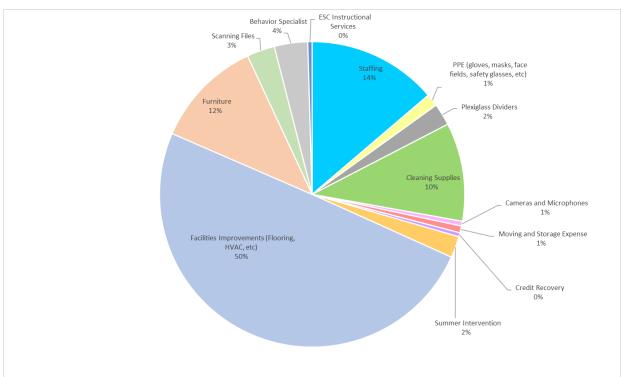
#### **COVID-19 RELATED EXPENSES THROUGH JULY 2022**

							ES	SSER (General
		ESSER II	ARP/ESSER III ARP IDEA		Assembly Allocation)			
Beginning Date of Eligible Expenses	: 1	March 13, 2020	March 13, 2020		March 13, 2020 December 14, 2021		March 13, 2020	
Ending Date of Eligible Expenses	: Sep	otember 30, 2023	Se		Sept	ember 30, 2023	Sep	tember 30, 2023
Allocation	\$	352,131.32	\$	791,398.64	\$	122,176.31	\$	1,309,562.72
Staffing*	\$	184,546.93	\$	51,427.22				
PPE (gloves, masks, face fields, safety glasses, etc)	\$	17,451.50						
Plexiglass Dividers	\$	6,264.91						
Cleaning Supplies/Hand Sanitizer	\$	27,820.92	\$	13,587.21				
Cameras and Microphones								
Moving and Storage Expense	\$	18,219.99	\$	5,328.91				
Credit Recovery	\$	2,587.50						
Lexia/ST Math			\$	66,635.00				
Summer Intervention	\$	14,247.38	\$	35,694.39				
Facilities Improvements (Flooring, HVAC, etc)	\$	51,679.56	\$	531,856.41			\$	363,591.48
Furniture			\$	75,095.02				
Scanning Files								
Behavior Specialist					\$	30,324.00		
ESC Instructional Services								
Total Spent	\$	322,818.69	\$	779,624.16	\$	30,324.00	\$	363,591.48
Encumbered or Budgeted								
Staffing	\$	29,312.63	\$	1,503.39			\$	121,704.94
PPE (gloves, masks, face fields, safety glasses, etc)								
Plexiglass Dividers								
Cleaning Supplies								
Cameras and Microphones								
Moving and Storage Expense			\$	271.09				
Credit Recovery			\$	10,000.00				
Summer Intervention								
Facilities Improvements (Flooring, HVAC, etc)							\$	824,266.30
Furniture								
Scanning Files					\$	12,000.00		
Behavior Specialist					\$	79,852.31		
ESC Instructional Services								
Total Encumbered or Budgeted	\$	29,312.63	\$	11,774.48	\$	91,852.31	\$	945,971.24
				-				
Remaining Balance	\$	-	\$	(0.00)	\$	-	\$	-

<sup>\*</sup>Intervention specialist, first grade teacher, sixth grade teacher, building subs, cleaning services completed by internal staff, GES/GIS intervention

#### **COVID-19 RELATED EXPENSES THROUGH JULY 2022**





#### **CASH RECONCILIATION**

Date: 8/1/2022 Time: 1:54 PM

### Granville Exempted Village Schools Cash Reconciliation as of July 31, 2022

	Sub-Totals	 Totals
Gross Depository Balances:		
PNB - New General	\$ 350,000.00	
PNB - MMA	\$ 293,022.47	
PNB - Demand	\$ 4,855,100.39	
PNB - Food Service	\$ 542,088.30	
PNB - FSA	\$ 65,426.26	
PNB - Dental	\$ 107,702.19	
NBC Securities	\$ 2,075,889.64	
Star Ohio	\$ 12,922,680.72	
Consolo Scholarship	\$ 12,200.86	
Red Tree	\$ 5,002,817.98	
		\$ 26,226,928.81
Adjustments to the Bank Balance:		
Cash in Transit	\$ 1,258.13	
Outstanding Checks	\$ (695,537.43)	
Outstanding Electronic Payments	\$ (334,845.14)	 
		\$ (1,029,124.44)
Bank Balance with Adjustments:		\$ 25,197,804.37
Total Fund Balance:		\$ 25,197,804.37

#### Granville Exempted Village Schools Credit Card Report January-June 2022

Number of					
Cards/Accounts	Agg	regate Credit	Rewards		
Active		Limit	Received		
14	\$	80,000.00	\$	-	
12	\$	60,000.00	\$	-	
5	\$	4,000.00	\$	-	
	Cards/Accounts Active 14	Cards/Accounts Agg Active  14 \$	Cards/Accounts         Aggregate Credit           Active         Limit           14         \$ 80,000.00           12         \$ 60,000.00	Cards/Accounts         Aggregate Credit         Revenue           Active         Limit         Revenue           14         \$ 80,000.00         \$           12         \$ 60,000.00         \$	

By signing this document, the compliance officer confirms the review of the following:

- 1. Number of cards and accounts issued,
- 2. Number of active cards and accounts issued,
- 3. Card and account expiration dates, and
- 4. Card and account credit limits.

Compliance Officer:	Jeff Brown, Superintendent			
	ans.			
Signature:	The land			
Date:	8/8/22			

#### RedTree Investment Group

#### Granville Exempted Village Schools - General Funds US Bank Custodian Acct Ending x08780

## Purchases and Sales of Commercial Paper and Bankers Acceptances From 07-01-21 To 06-30-22

	Settle		Mature	
Security	Date	Cusip	Date	Quantity
PURCHASES				
Bank of Montreal	05-27-22	06366HPM3	02-21-23	250,000
Citigroup	01-13-22	17327BK38	10-03-22	250,000
Collateralized CP (JP Morgan)	02-22-22	19424JEQ5	05-24-22	250,000
JP Morgan	05-25-22	46640QPH8	02-17-23	250,000
LVMH Moet	02-23-22	50244MEP3	05-23-22	500,000
Lloyds Bank	02-25-22	53943SFT9	06-27-22	260,000
MUFG Bank	01-18-22	62479MET6	05-27-22	250,000
MUFG Bank	06-27-22	62479MQL0	03-20-23	250,000
National Bank of Canada	05-25-22	63307MGR4	07-25-22	250,000
Natixis NY	01-25-22	63873KKM8	10-21-22	250,000
Natixis NY	02-23-22	63873KFP7	06-23-22	250,000
Natixis NY	06-13-22	63873KQA8	03-10-23	250,000
Royal Bank of Canada (RBC)	01-26-22	78013WKL3	10-20-22	250,000
Societe Generale	01-27-22	83369CHX5	08-31-22	250,000
Standard Chartered Bank	01-19-22	85324UKB8	10-11-22	250,000
TD USA	01-18-22	89119BKE5	10-14-22	250,000
TD USA	02-22-22	89119BHH2	08-17-22	250,000
Toyota Motor Credit	01-20-22	89233HKH6	10-17-22	250,000
Toyota Motor Credit	02-22-22	89233HFW9	06-30-22	250,000
SALES				
Collateralized CP (JP Morgan)	05-24-22	19424JEQ5	05-24-22	250,000
LVMH Moet	05-23-22	50244MEP3	05-23-22	500,000
Lloyds Bank	06-27-22	53943SFT9	06-27-22	260,000
MUFG Bank	05-27-22	62479MET6	05-27-22	250,000
Natixis NY	06-13-22	63873KFP7	06-23-22	250,000
Toyota Motor Credit	06-28-22	89233HFW9	06-30-22	250,000

#### RedTree Investment Group

#### Granville Exempted Village Schools - General Funds US Bank Custodian Acct Ending x08780

### Income Earned from Commercial Paper and Bankers Acceptances From 07-01-21 Through 06-30-22

Security	Pay-Date	Cusip	Mature Date	Amount
COMMERCIAL PAPER			. <u> </u>	
LVMH Moet	05-23-22	50244MEP3	05-23-22	605.69
Collateralized CP (JP Morgan)	05-24-22	19424JEQ5	05-24-22	315.97
MUFG Bank	05-27-22	62479MET6	05-27-22	268.75
Natixis NY	06-13-22	63873KFP7	06-23-22	423.61
Lloyds Bank	06-27-22	53943SFT9	06-27-22	541.88
Toyota Motor Credit	06-28-22	89233HFW9	06-30-22	504.02
•			-	2,659.92
			-	

2,659.92